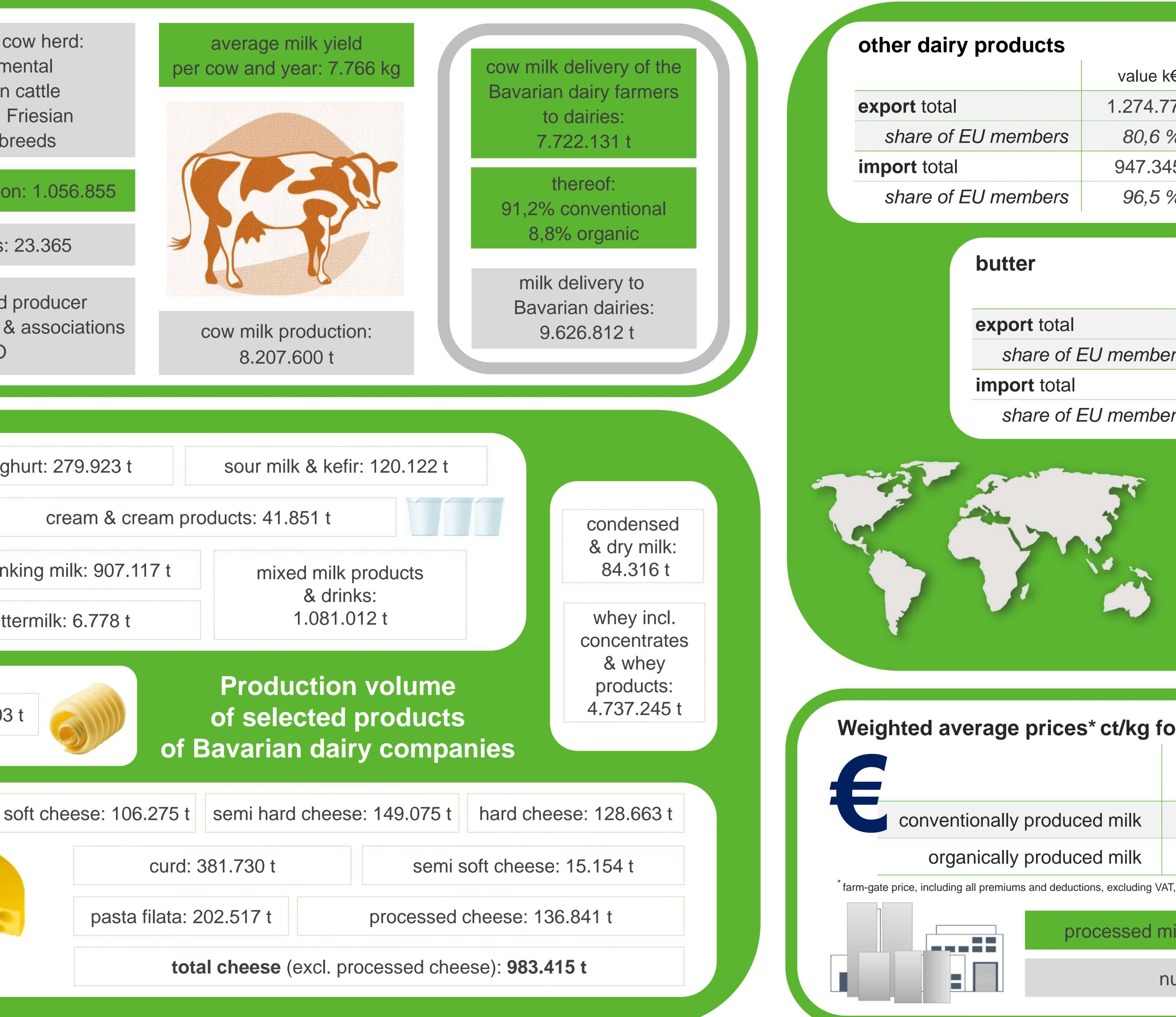




The Bavarian cow herd: average milk yield 79 % Simmental per cow and year: 7.766 kg 10 % Brown cattle 8 % Holstein Friesian 3 % other breeds dairy cow population: 1.056.855 dairy farmers: 23.365 109 recognised producer organisations (PO) & associations cow milk production: of PO 8.207.600 t yoghurt: 279.923 t cream & cream products: 41.851 t drinking milk: 907.117 t buttermilk: 6.778 t butter: 113.803 t curd: 381.730 t pasta filata: 202.517 t

# **Bavarian State Research Center for Agriculture** Institute for Food and Market

## **Facts and Figures on the Bavarian Dairy Sector in 2023**



Menzinger Straße 54, 80638 München, www.LfL.bayern.de

	value k€	volume kt
export total	1.274.776	938,5
share of EU members	80,6 %	88,4 %
import total	947.345	1.271,3
share of EU members	96,5 %	99,5 %

	value k€	VC
export total	128.610	
share of EU members	93,2 %	S
import total	59.911	
share of EU members	99,9 %	

### cheese

export total share of EU members **import** total share of EU memb

### Weighted average prices\* ct/kg for cow milk in Bavaria

real fat & protein cont


conventionally produced milk	50,78
organically produced milk	58,69

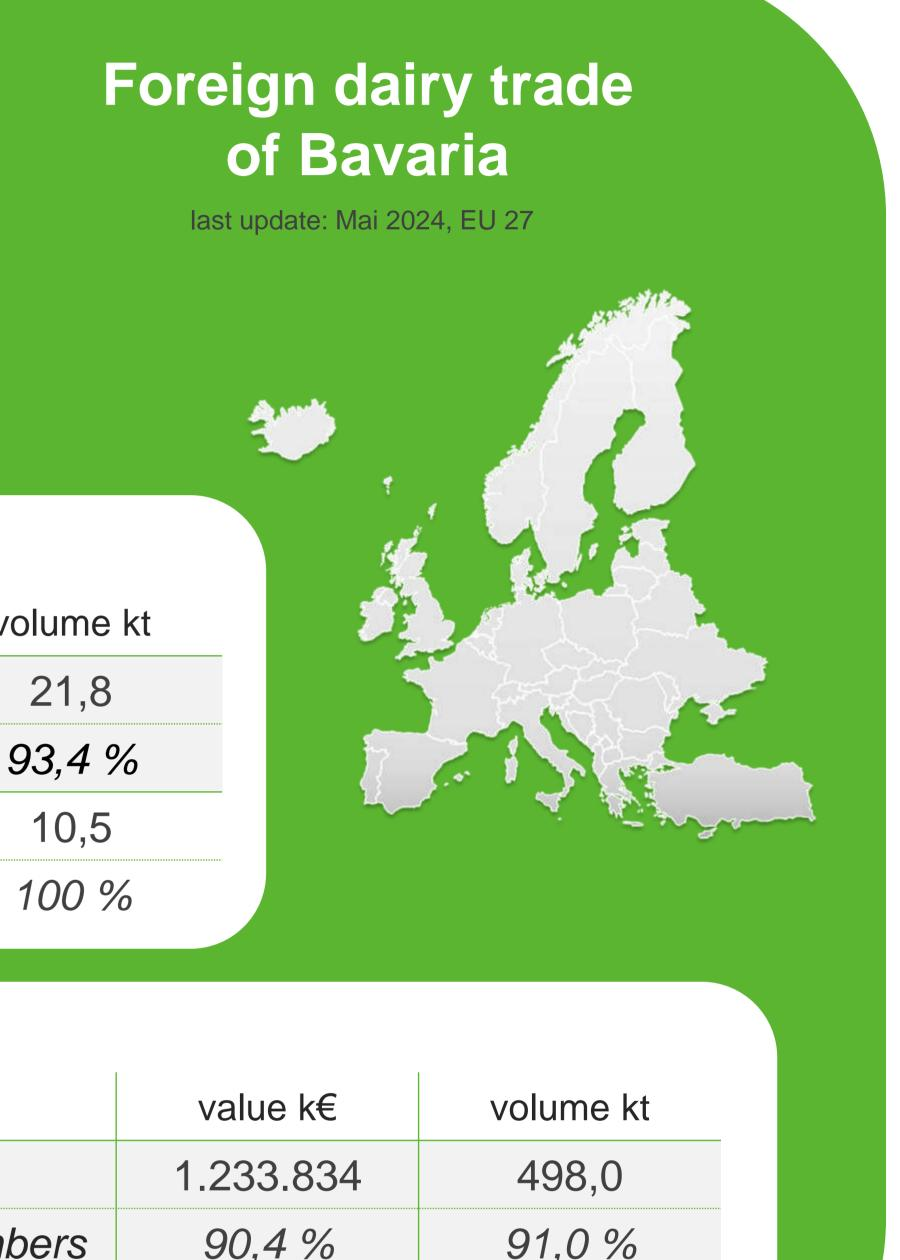
<sup>\*</sup> farm-gate price, including all premiums and deductions, excluding VAT, excluding final and back payments

processed milk: 11.685 kt

number of reporting dairy companies: 54

number of plants of reporting dairy companies: 76





	00,170	01,070	
	1.365.832	205,5	
bers	92,9 %	96,4 %	

ia		
tent	standardised content fat 4,0 % & protein 3,4 %	
	49,72	
	58,40	